

plastic thin shrink small outline package; 32 leads; body width 6.1 mm; lead pitch 0.65 mm

8 February 2016

Package information

# 1. Package summary

Terminal position codeD (double)Package type descriptive codeTSSOP32Package type industry codeTSSOP32

Package style descriptive code TSSOP (thin shrink small outline package)

Package style suffix code NA (not applicable)

Package body material type P (plastic)

JEDEC package outline code MO-153

Mounting method type S (surface mount)

**Issue date** 18-2-2003

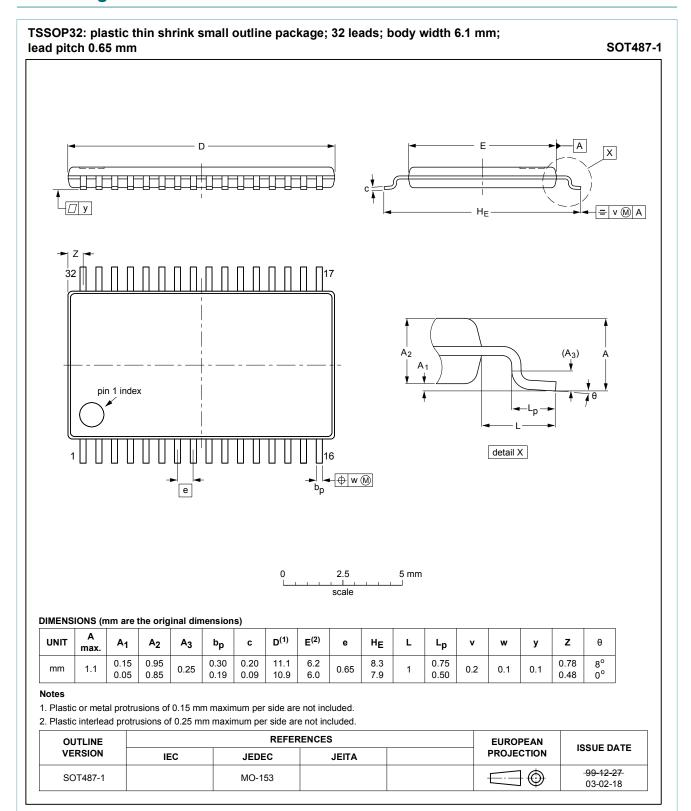
#### **Table 1. Package summary**

Symbol	Parameter	Min	Тур	Nom	Max	Unit
D	package length	10.9	-	11	11.1	mm
E	package width	6	-	6.1	6.2	mm
Α	seated height	[tbd]	-	1.1	1.1	mm
A <sub>2</sub>	package height	0.85	-	0.9	0.95	mm
$n_2$	actual quantity of termination	-	-	32	-	



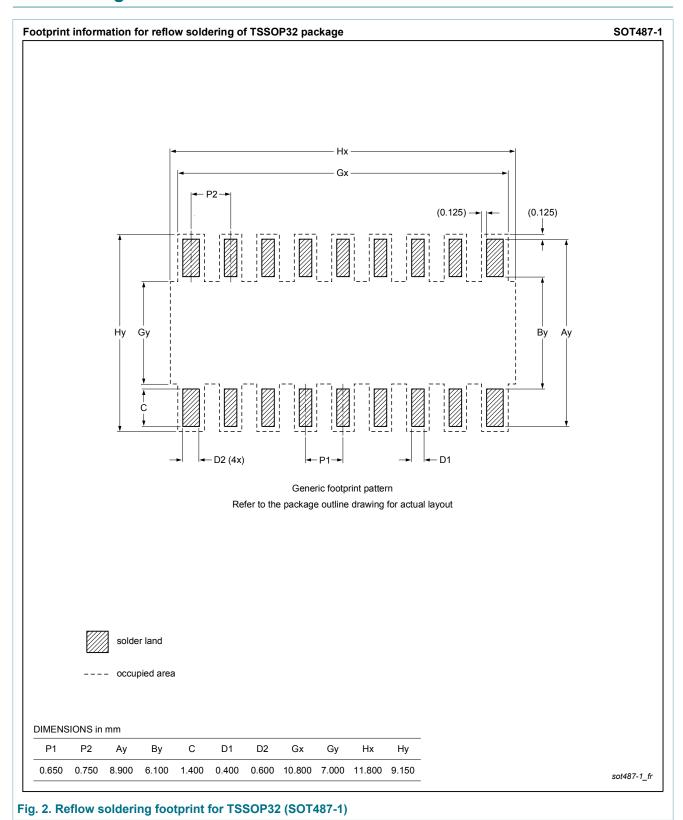
plastic thin shrink small outline package; 32 leads; body width 6.1 mm; lead pitch 0.65 mm

## 2. Package outline

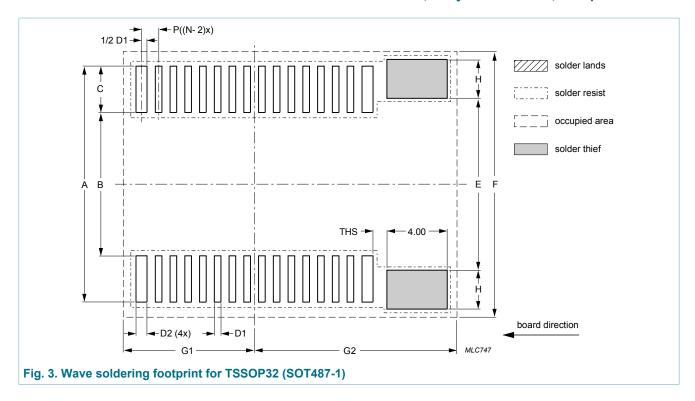


plastic thin shrink small outline package; 32 leads; body width 6.1 mm; lead pitch 0.65 mm

# 3. Soldering



plastic thin shrink small outline package; 32 leads; body width 6.1 mm; lead pitch 0.65 mm



4/6

plastic thin shrink small outline package; 32 leads; body width 6.1 mm; lead pitch 0.65 mm

### 4. Legal information

#### **Disclaimers**

Limited warranty and liability — Information in this document is believed to be accurate and reliable. However, NXP Semiconductors does not give any representations or warranties, expressed or implied, as to the accuracy or completeness of such information and shall have no liability for the consequences of use of such information. NXP Semiconductors takes no responsibility for the content in this document if provided by an information source outside of NXP Semiconductors.

In no event shall NXP Semiconductors be liable for any indirect, incidental, punitive, special or consequential damages (including - without limitation - lost profits, lost savings, business interruption, costs related to the removal or replacement of any products or rework charges) whether or not such damages are based on tort (including negligence), warranty, breach of contract or any other legal theory.

Notwithstanding any damages that customer might incur for any reason whatsoever, NXP Semiconductors' aggregate and cumulative liability towards customer for the products described herein shall be limited in accordance with the *Terms and conditions of commercial sale* of NXP Semiconductors.

Right to make changes — NXP Semiconductors reserves the right to make changes to information published in this document, including without limitation specifications and product descriptions, at any time and without notice. This document supersedes and replaces all information supplied prior to the publication hereof.

plastic thin shrink small outline package; 32 leads; body width 6.1 mm; lead pitch 0.65 mm

### 5. Contents

1.	Package summary	1
2.	Package outline	2
3.	Soldering	3
4.	Legal information	5

For more information, please visit: http://www.nxp.com For sales office addresses, please send an email to: salesaddresses@nxp.com Date of release: 8 February 2016

6/6

<sup>©</sup> NXP Semiconductors N.V. 2016. All rights reserved