

Date : 2019/11/06

Page: 1 of 8

KYOCERA CORPORATION 2-17 MACHIIKEDAI, KORIYAMA, FUKUSHIMA 963-0215, JAPAN

The following sample(s) was/were submitted and identified by/on behalf of the client as :

Sample Submitted By	:	KYOCERA CORPORATION
Sample Description	:	Epoxy Molding Compounds
Style/Item No.	:	KE-G1250series, G2250series
JP Reference No.	:	JP/2019/101725
Sample Receiving Date	:	2019/10/31
Testing Period	:	2019/10/31 to 2019/11/06

Test Requested : (1) As specified by client, with reference to RoHS Directive 2011/65/EU Annex II to determine Cadmium, Lead, Mercury, Cr(VI), PBBs, PBDEs contents in the submitted sample(s).

(2) Please refer to next pages for the other item(s).

Test Result(s) : Please refer to next page(s).

Conclusion : (1) Based on the performed tests on submitted sample(s), the test results of Cadmium, Lead, Mercury, Cr(VI), PBBs, PBDEs comply with the limits as set by RoHS Directive 2011/65/EU Annex II.





Date : 2019/11/06

Page: 2 of 8

KYOCERA CORPORATION

2-17 MACHIIKEDAI, KORIYAMA, FUKUSHIMA 963-0215, JAPAN

Test Result(s)

PART NAME NO.1 : Black Colored Epoxy Molding Compounds

Test Item (s)	Unit	Method	MDL	Result No.1	Limit
Cadmium (Cd)	mg/kg	With reference to IEC 62321-5: 2013 and performed by ICP-OES.	2	n.d.	100
Lead (Pb)	mg/kg	With reference to IEC 62321-5: 2013 and performed by ICP-OES.	2	n.d.	1000
Mercury (Hg)	mg/kg	With reference to IEC 62321-4:2013+ AMD1:2017 and performed by ICP- OES.	2	n.d.	1000
Hexavalent Chromium Cr(VI)	mg/kg	With reference to IEC 62321-7-2:2017 and performed by UV-VIS.	8	n.d.	1000
Sum of PBBs	mg/kg	-	-	n.d.	1000
Monobromobiphenyl	mg/kg		5	n.d.	-
Dibromobiphenyl	mg/kg		5	n.d.	-
Tribromobiphenyl	mg/kg		5	n.d.	-
Tetrabromobiphenyl	mg/kg		5	n.d.	-
Pentabromobiphenyl	mg/kg	With reference to IEC 62321-6:2015 and performed by GC/MS.	5	n.d.	-
Hexabromobiphenyl	mg/kg		5	n.d.	-
Heptabromobiphenyl	mg/kg		5	n.d.	-
Octabromobiphenyl	mg/kg		5	n.d.	-
Nonabromobiphenyl	mg/kg		5	n.d.	-
Decabromobiphenyl	mg/kg		5	n.d.	-
Sum of PBDEs	mg/kg		-	n.d.	1000
Monobromodiphenyl ether	mg/kg		5	n.d.	-
Dibromodiphenyl ether	mg/kg		5	n.d.	-
Tribromodiphenyl ether	mg/kg		5	n.d.	-
Tetrabromodiphenyl ether	mg/kg		5	n.d.	-
Pentabromodiphenyl ether	mg/kg		5	n.d.	-
Hexabromodiphenyl ether	mg/kg		5	n.d.	-
Heptabromodiphenyl ether	mg/kg		5	n.d.	-
Octabromodiphenyl ether	mg/kg	1	5	n.d.	-
Nonabromodiphenyl ether	mg/kg		5	n.d.	-
Decabromodiphenyl ether	mg/kg]]	5	n.d.	-
Antimony (Sb)	mg/kg	With reference to US EPA 3052: 1996. Analysis was performed by ICP-OES.	2	n.d.	-



Date : 2019/11/06

Page: 3 of 8

KYOCERA CORPORATION

2-17 MACHIIKEDAI, KORIYAMA, FUKUSHIMA 963-0215, JAPAN

Test Item (s)	Unit	Method	MDL	Result	Limit
				No.1	
Halogen					
Halogen-Fluorine (F) (CAS No.: 14762-94-8)	mg/kg	With reference to BS EN 14582:2016. Analysis was performed by IC.	50	n.d.	-
Halogen-Chlorine (Cl) (CAS No.: 22537-15-1)	mg/kg		50	n.d.	-
Halogen-Bromine (Br) (CAS No.: 10097-32-2)	mg/kg		50	n.d.	-
Halogen-Iodine (I) (CAS No.: 14362-44-8)	mg/kg		50	n.d.	-

Note :

- 1. mg/kg = ppm ; 0.1wt% = 1000ppm
- 2. n.d. = Not Detected
- 3. MDL = Method Detection Limit
- 4. " " = Not Regulated



Test Report No. : KA/2019/A2170

Date : 2019/11/06

Page: 4 of 8

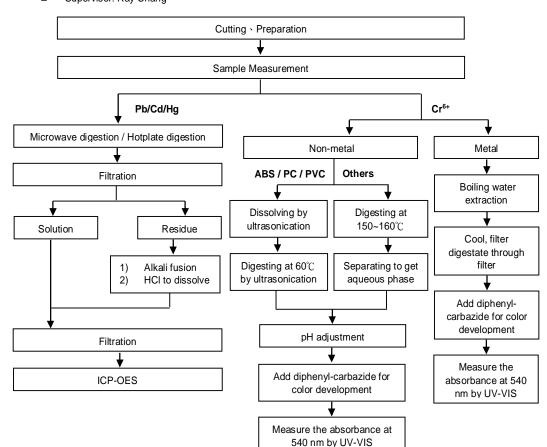
KYOCERA CORPORATION

2-17 MACHIIKEDAI, KORIYAMA, FUKUSHIMA 963-0215, JAPAN

Analytical flow chart of Heavy Metal

These samples were dissolved totally by pre-conditioning method according to below flow chart. (Cr⁶⁺ test method excluded)

Technician: Jony LiuSupervisor: Ray Chang





Test Report No. : KA/2

No. : KA/2019/A2170

Date : 2019/11/06

Page: 5 of 8

KYOCERA CORPORATION 2-17 MACHIIKEDAI, KORIYAMA, FUKUSHIMA 963-0215, JAPAN

PBB/PBDE analytical FLOW CHART

Technician : Dorothy Chen
Supervisor: Ray Chang

Sample

Sample pretreatment

Sample extraction / Soxhlet method

Concentrate/Dilute Extracted solution

Filter

Analysis by GC/MS



Date : 2019/11/06

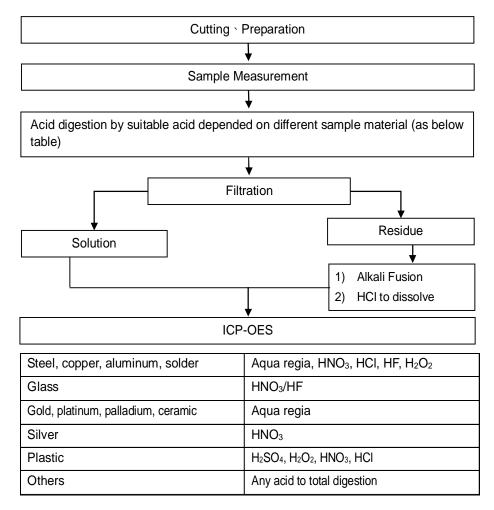
Page: 6 of 8

KYOCERA CORPORATION 2-17 MACHIIKEDAI, KORIYAMA, FUKUSHIMA 963-0215, JAPAN

Flow Chart of digestion for the elements analysis performed by ICP-OES

These samples were dissolved totally by pre-conditioning method according to below flow chart.

- Technician: Jony Liu
- Supervisor: Ray Chang



This document is issued by the Company subject to its General Conditions of Service printed overleaf, available on request or accessible at http://www.sgs.com/en/Terms-and-Conditions.aspx and, for electronic format documents, subject to Terms and Conditions for Electronic Documents at https://www.sgs.com/en/terms-e-document, attransaction format documents, subject to Terms and Conditions for Electronic Documents at https://www.sgs.com/en/terms-end-conditions/terms-e-document, attransaction format documents and bigations on the client's instruction, if any. The Company's sole responsibility is to its Client and this document does not exonerate parties to a transaction from exercising all their rights and obligations under the transaction documents. This document cannot be reproduced, except in full, without prior written approval of the Company. Any unauthorized alteration, forgery or falsification of the content or appearance of this document is unlawful and offenders may be prosecuted to the fullest extent of the law. Unless otherwise stated the results shown in this test report refer only to the sample(s) tested.

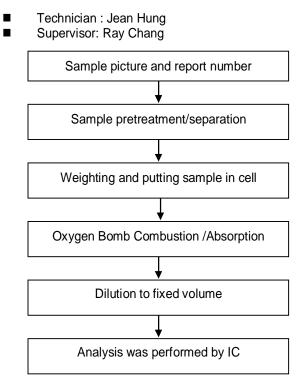


Date : 2019/11/06

Page: 7 of 8

KYOCERA CORPORATION 2-17 MACHIIKEDAI, KORIYAMA, FUKUSHIMA 963-0215, JAPAN

Analytical flow chart of halogen content





Date : 2019/11/06

Page: 8 of 8

-KYOCERA CORPORATION 2-17 MACHIIKEDAI, KORIYAMA, FUKUSHIMA 963-0215, JAPAN

* The tested sample / part is marked by an arrow if it's shown on the photo. *



** End of Report **